Access Energy Cooperative photo contest launched ► See Page 13





Volume 72 • Issue 8

EDITOR Ann Thelen

ART DIRECTOR Ioel Clifton

EXECUTIVE VICE PRESIDENT Chuck Soderberg

DIRECTOR OF COMMUNICATIONS Erin Campbell

BOARD OF DIRECTORS

Steve Seidl, Coon Rapids – President
Don Shonka, Independence – Vice President
Roger Solomonson, Leland – Secretary/Treasurer
Darrell Jensen, Menlo – Asst. Secretary/Treasurer
Gordon Greimann, Sheffield
Neal Heldt, Mallard
Kenneth VandenBerg, Albia
Marion Denger, Dows – NRECA Representative
Jeff Ten Napel, Sibley – Managers' Representative

Living with Energy in Iowa magazine (ISSN: 1935-7176) is published monthly by the lowa Association of Electric Cooperatives, a not-for-profit organization representing Iowa's member-owned local electric cooperatives. Association address: 8525 Douglas Ave., Suite 48, Des Moines, IA 50322-2992. The phrase Living with Energy in Iowa is a mark registered within the state of Iowa to the Iowa Association of Electric Cooperatives. The magazine does not accept advertising.

Editorial Office: 8525 Douglas Ave., Suite 48, Des Moines, IA 50322-2992. Telephone: 515-276-5350. E-mail address: editor@livingwithenergyiniowa.com. Letters may be edited for clarity and length before publication. *Living with Energy in Iowa* magazine does not assume responsibility for unsolicited items.

Website: www.living with energy in iowa.com

Postmaster: Send address changes to Living with Energy in Iowa magazine, 8525 Douglas Ave., Suite 48, Des Moines, IA 50322-2992. Periodicals Postage Paid at Des Moines, Iowa, and at additional mailing offices.

Change of Address: Every local electric cooperative maintains an independent mailing list of its members, so please send your change of address directly to your local electric cooperative's office. Living with Energy in Iowa magazine cannot make an address change for you.

© Copyright 2019, Iowa Association of Electric Cooperatives. No portion of the editorial, photographic or other content of *Living with Energy in Iowa* magazine or its website may be reproduced without written permission of the editor.



Touchstone Energy Cooperatives of lowa wava.cachetonerergy.coop

CONTENTS AUGUST 2019

Features

6 Developing economic vitality

lowa's rural electric cooperatives are steadfast community partners and actively contribute to the vitality of the communities they serve.

8 Savor summer produce

The growing season may be winding down, but produce is still abundant! **PLUS:** Find out how you can receive a \$25 credit on your power bill!

10 Power up! Charging your EV at home

Take a look at the important steps for choosing an EV and effectively charging it at home.







Favorites

3 Statewide Perspective

lowa youth learn how to operate a cooperative!

3 Editor's Choice Contest

Win a Philips Airfryer

14 Grassroots Opportunity

Engage with lawmakers during the August recess

15 Out Back

The world belongs to "righties"



Iowa youth learn how to run a cooperative

BY SHELLY YORK

This year marked my 10th anniversary of serving as Iowa's Youth Tour director. Among seeing

the iconic monuments and basking in the historical significance of our nation's capital, the most important part of our 1,030-mile journey is teaching the participants something else. It's helping the next generation of leaders to understand the significance of the cooperative business model.

For the past three years, Youth Tour participants have been fully immersed in operating a cooperative. The cooperative provides snacks – something that is needed with early wake-up calls and late nights taking in all the sights and sounds the incredible D.C. area offers visitors. The D.C. Munchie Cooperative follows the cooperative business model, operating with a board of directors and staff.

Before we leave on Youth Tour, a survey is sent to all of Iowa's participants asking what role they would like to play in their cooperative. With the results in hand, a nominating committee is formed. The committee interviews potential directors, and the members elect the board, who in turn, hire a manager. The manager then hires staff. When we arrive in D.C. on Friday night, the manager and directors buy the snack inventory.

The co-op raised capital for purchasing snacks by selling punch cards that members used for purchases at the co-op's store. The cooperative also had additional funds available to them via a loan from Marion Denger, the board president for Prairie Energy Cooperative and Iowa's representative on the National Rural Electric Cooperative Association's board. The cooperative also held regular board meetings and delivered ads to encourage members to patronize the co-op's store, which based its inventory on responses to a member survey.

Back at the hotel, we set up the D.C. Munchie Cooperative. This year, it

was a fully functioning coop with 44 members who each paid \$1 to join.

> At the end of the week, the D.C. Munchie Cooperative held its annual meeting. The coop had generated a margin, so the board of directors

declared a distribution to members and held back a small amount to restart the co-

op next year. For every \$5 punch card purchased, co-op members received \$3 back. The cooperative members also received their \$1 membership back. The students saw firsthand the value of being a member-owner of their D.C. Munchie Cooperative.

It's gratifying to see the Youth Tour participants work together and show excitement for their co-op. Through this process, they see the cooperative principles in action and gain an appreciation for providing a service that its members want. While the



participants get to see government in action on the nation's biggest stage, they also carry practical lessons home. As cooperatives, we value this business model, which is just as relevant today as it was back in the 1930s. Helping our upcoming leaders to embrace the cooperative way of doing business is one of the most essential lessons from this trip we can teach our youth!

Shelly York is Iowa's Youth Tour director and an executive assistant for the Iowa Association of Electric Cooperatives.

EDITOR'S CHOICE CONTEST

Win a Philips Airfryer!

Your favorite fried food – from vegetable chips to traditional fries and doughnuts – are now guilt-free, thanks to the TurboStar technology inside this advanced airfryer. The unit uses superheated air to fry foods with little or no oil. Food is exposed to constant, circulating heat that cooks it evenly without the need for turning or stirring. The airfryer is ready to go in seconds without preheating, and a handy keep-warm function ensures your food stays at the ideal temperature for up to 30 minutes.



Valued at \$400. See https://bit. ly/2Lzstgx for details. ₹

Visit our website and win!

Enter this month's contest by visiting www.livingwithenergyiniowa.com no later than August 31, 2019. You must be a member of one of lowa's electric cooperatives to win. There's no obligation associated with entering, we don't share entrant information with anyone and multiple entries from the same account will be disqualified. The winner of the patio grill from the June issue was Tom R. McDonald, Chariton Valley Electric Cooperative.

UPCOMING EVENTS

Aug. 8-18 Visit us at the Touchstone Energy® Booth at the Iowa State Fair

Aug. 29 – Visit the Drive-ASept. 2 Tractor event at the
Midwest Old Threshers
Reunion. Access Energy
Cooperative is a proud
sponsor!

OFFICE CLOSING





Access Energy Cooperative is dedicated to exceeding members' expectations for safe, reliable and efficient service, while being a good citizen in our communities.

Office: Access Energy Cooperative 1800 W. Washington St., P.O. Box 440 Mount Pleasant, Iowa 52641 Phone: 319-385-1577 or 866-242-4232

Fax: 319-385-6873

Call Before You Dig (Iowa One Call): 8-1-1
Website: www.accessenergycoop.com
Facebook: facebook.com/AccessEnergyCoop
Twitter: twitter.com/AccessEnergyC
E-mail: contactus@accessenergycoop.com
Office Hours: Monday-Thursday, 7 a.m.-4:30 p.

Office Hours: Monday-Thursday, 7 a.m.-4:30 p.m. Friday, 7 a.m.-3:30 p.m. Call our office 24/7: 319-385-1577.

Payments can be placed in dropbox under flag pole. Visa and MasterCard accepted.

General Manager/CEO: Kevin Wheeler

Editor: Kimberly Davis

Assistant Editor: Cherity Wibben
Officers and Directors:

Officers and Directors.		
David Hollingsworth	District 1	President
Marvin Newton	District 3	Vice Presiden
Robert P. Smith	District 2	Secretary
Fred Hickenbottom	District 1	Treasurer
Marvin Larson	District 1	Director
Jerry Barker	District 2	Director
Larry White	District 2	Director
Robert Chesnut III	District 3	Director
Marvin Holtkamp	District 3	Director

This institution is an equal opportunity provider.

LOCAL PERSPECTIVE

Stay back and stay safe!

BY KEVIN WHEELER

Working with electricity can be a dangerous job, especially for lineworkers. In fact, *USA Today* lists

line repairers and installers among the most dangerous jobs in the U.S. That's why for Access Energy Cooperative, safety is the number one priority. This is not empty talk. Over time, we have created a culture of putting our crews' safety and that of the community above all else.

Our mission is to provide safe, reliable and efficient service to you, our consumer-members; but equally important, we want our employees to return home safely to their loved ones. This requires ongoing focus, dedication, vigilance – and your help!

Distractions can be deadly

While we appreciate your kindness and interest in the work of our crews, we ask that you stay back and let them focus on their task at hand. Even routine work has the potential to be dangerous, and it takes their full attention and that of their colleagues, who are also responsible for the team's safety. Distractions can have deadly consequences. If a lineworker is on or near your property during a power outage, for vegetation management or

for routine maintenance, please allow them ample room to work. These small accommodations help protect

our crews - and you.

If you have a dog, try to keep it indoors while lineworkers are on or near your property. While most dogs are friendly, some are defensive of their territory and can't distinguish between a burglar and a utility worker. Our crews work best without

a pet "supervising" the job.

We know that for your family's safety, you want to make sure only authorized workers are on or near your property. You will recognize Access Energy Cooperative employees by their yellow shirts with reflective stripes and the service trucks with our name and logo on them. You may also be familiar with our lineworkers because they live right here in our local community.

Slow down and move over

In addition to giving lineworkers some space while they are near your property, we also ask that you move over or slow down when approaching a utility vehicle on the side of the road. This is an extra barrier of safety to help those who help all of us.



Safety is a priority at Access Energy Cooperative. Every one of our employees work hard to practice and learn about safety, so they can go home at night to their families. If you see workers on the side of the road, move over to the other lane and slow down. We all thank you!



IN THE COMMUNITY

Access Energy Cooperative helps with community hospital project

Access Energy Cooperative and the Henry County Health Center (HCHC) in Mt. Pleasant partnered on a project to enhance medial services in southeast Iowa. Executives from HCHC signed a loan for \$360,000 for hospital improvements from Access Energy Cooperative's Revolving Loan Fund.

This project was made available through a grant program from the USDA Rural Development program. Access Energy Cooperative applied



through this grant program and was awarded \$300,000 from USDA to loan to HCHC for the project. Once the loan is paid back to the cooperative,

the money will be available for the cooperative to loan to other area projects to encourage economic development.

YOUTH LEADERS

Access Energy **Cooperative sponsors** two students to D.C. for a week of leadership development

Elizabeth Smith of Danville and Shelby Ryan of West Burlington were selected to represent Access Energy Cooperative for the 2019



Youth Tour to Washington, D.C. Elizabeth is a junior at Danville Community High School and is the daughter of Penne Smith. She participates in soccer, volleyball, basketball, large group and individual speech, school musicals and plays, Leo Club, Student Council, choir, show choir, National Honors Society, and the praise band for her church. She is also employed at Burlington Neurology and Sleep Clinic as a medical records assistant.

A sophomore at West Burlington High School, Shelby is the daughter of Shaun and Amy Ryan. She is active in band, choir, speech, track, silver cord, and multiple school clubs. She is also involved in community and volunteer activities, as well as being a pianist at her church. 🗲

SCHOLARSHIPS

Access Energy Cooperative Scholarships awarded

Six area high school graduates were recently named recipients of \$1,500 scholarships each from Access Energy Cooperative. Receiving the awards were Julia Fritz of Brighton, Quinn Ledger of Ottumwa, Lucas Lee and Annika Liechty of Mt. Pleasant, Kristen Rohdy of New London and Olivia Williams of Denmark.

Julia Fritz, daughter of Joseph and Lori Fritz, plans to attend the University of Northern Iowa to major in communications and marketing.

Quinn Ledger, son of Jeff Ledger and Lori Drummond, plans to attend Indian Hills Community College to pursue a career in electrical engineering technology.

Lucas Lee, son of Benny and Meredith Lee, has been accepted at the University of Iowa and Iowa State University but has not yet decided whether he will pursue a career in law or medicine.







Annika Liechty, daughter of Jason and Mary Liechty, plans to attend the University of Iowa to major in business management.

Kristen Rohdy, daughter of Jeremy and Karla Rohdy, will be attending Kirkwood Community College to study business.

Olivia Williams, daughter of Angie Williams and Jamie Williams, plans to attend Southeastern Community College and the University of Iowa to become a physician assistant.





Access Energy Cooperative awards six \$1,500 scholarships each year, two in each of its three districts for a total of \$9,000. The parents or guardians of the applicant must be members of Access Energy Cooperative. Winners are chosen based on their academics, achievements, community involvement and a submitted essay. 🗲

Cooperating to fund and develop economic vitality across lowa

BY KAY SNYDER

Iowa's rural electric cooperatives' community support goes far beyond the safe, reliable and affordable power they provide every day. Utility-sponsored Revolving Loan Funds (RLFs) are a key tool providing statewide impact for community infrastructure, business growth, and job creation and retention.

An RLF is a source of money from which loans are made for multiple small business or community development projects. As loans are repaid, the funds are loaned out again. In 1995, the USDA awarded the first grant from the Rural Economic Development Loan & Grant (REDL&G) program to Iowa

Lakes Electric Cooperative. With this grant, an RLF was created to provide a source of ongoing funding for investment and job creation. Since that first award, all **36 of IADG's** member rural electric cooperatives (RECs), **22 independent** telecommunications companies and **11 municipal utilities** have received at least one REDL&G award and have created RLFs to continue support of local projects.

One of the advantages of the RLF program is that the loan funds are locally controlled where the development opportunities can best be assessed and met. Iowa RECs have funded, and in many cases co-funded important projects

Recent projects supported by RLFs




Nutriom LLC – Panora

Nutriom, LLC recently held a groundbreaking for its new pasteurization facility in Panora. Nutriom is a growing, family-owned company, from Washington state, that invented a technique for drying eggs to keep their fresh flavor, nutrition and functionality. The product is called OvaEasy Egg Crystals. This 9,000-square-foot addition will enable Nutriom to accept and pasteurize eggs more efficiently and safely. The new addition will free up space in the main building for a future third drying lane and a new freeze dryer chamber to support business growth. **Guthrie County REC, Farmers** Electric Cooperative, Inc. and Central Iowa Power Cooperative were among seven organizations that supported this project with their respective RLFs.

Disaster Relief – Marshalltown

After the destructive July 2018 tornadoes, Consumers Energy, Heart of Iowa **Communications Cooperative** and Marshall Economic Development (MED) swiftly created a \$340,000 fund to provide interest-free microloans to established Marshalltown businesses affected by the tornado. To help with short-term capital needs, IADG worked on structuring a program and securing a special provision from the USDA, enabling them to utilize their RLF funds for the initiative. The program has assisted 21 companies with loans totaling \$197,000.





Tarkio Masonic Lodge Building Renovation – Stanton

The Tarkio Masonic Lodge Building, built in 1878 in downtown Stanton, was recently renovated to create an upper story residential living unit with two commercial spaces on the ground level. The project was an effort to expand housing options, create downtown activity, expand business opportunities and become the catalyst spark needed to revitalize Stanton's downtown. The upper-story apartment now houses a young family, and The Hair Company salon has opened on the main floor. A second main floor space has been rented to a company that is currently located in Woodlands, Texas. Southwest Iowa REC provided RLF support for this project.

818 Forward with Faith – Pella

818 Forward with Faith (FWF) is a non-profit dedicated to building homes where adults with disabilities can lead lives of dignity while their specialized physical, emotional and social needs are met. The first 4,200square-foot, two-story, four-bedroom home is under construction in Pella. The house will have a large eat-in kitchen, great room, family room, laundry room and storm shelter on each level. Forward with Faith was deliberate in planning





across Iowa. The Iowa Area Development Group (IADG) is pleased to be a partner and provide technical support and administrative assistance with the REDL&G program and statewide RLFs.

Iowa's rural electric cooperatives are steadfast community partners and actively contribute to the vitality of the communities they serve. Contact your local REC if you are interested in learning more about its RLF activity.

Kay Snyder is the director of marketing and communications for the Iowa Area Development Group.

Since the program's inception

1,111 loans totaling \$139 million

have leveraged over

\$1 billion in projects

and created and retained 21,886 jobs

the house design to ensure both functionality and a feeling of ownership by residents. FWF was started Jerry and Judy Fynaard, whose son, Caleb, was born with cerebral palsy. After graduating high school, Caleb was involved in a serious car accident and required care beyond what the facility he was living in could provide. These circumstances led the Fynaard's to create 818 Forward with Faith. **Pella Cooperative Electric Association** and **Southwest** Iowa REC provided RLF support for this project.





Trinity Fabricators, Inc. New Albin

Trinity Fabricators, Inc. – a structural steel fabricator for building construction received support from RLFs of Allamakee-Clayton Electric Cooperative, Dairyland Power Cooperative and the IADG Energy Bank to increase efficiency through the purchase of a plasma cutting system. The new system allowed Trinity to replace multiple pieces of equipment with an automated fabrication process, which needs only a fraction of the time to cut and prepare the same material manually. Trinity can now process more volume and bigger and more complicated designs. The company is the sole manufacturer of structural steel beams for Kum & Go convenience stores located throughout 11 states and have cut steel for more than 180 Applebee's restaurants plus a wide variety of other customers.

Suidae Health & Production, PC -**Algona**

Six veterinarians created Suidae, a swine-exclusive veterinary clinic that is focused on herd health, from evaluation and intervention to disease risk assessment. Suidae began operation in its new headquarters and swine veterinary clinic in July 2018, which is in the former lowa National Guard Armory in Algona. Iowa Lakes Electric Cooperative, Corn Belt Power Cooperative and **Midland Power Cooperative** supported this project through their RLFs.





Grinnell Regional Medical Center (GRMC) Grinnell

The Brownell Emergency and Trauma Center at GRMC opened in 2018. This 4,400-square-foot renovation included five exam rooms and two large trauma bays with collapsible walls, replacing the previous single-bay separated by a curtain. This upgrade improved safety and privacy while allowing GRMC to maintain its Level III Area trauma center designation, a vital benefit for Poweshiek County residents. This was T.I.P. REC's first award through the REDL&G program, and as such, created their RLF. 🗲





Zucchini Chocolate Cake

- 1/2 cup oleo
- ½ cup oil
- 1¾ cup sugar
 - 2 eggs
- teaspoon vanilla
- ½ cup sour milk
- 21/2 cups flour
 - 4 tablespoon cocoa
- ½ teaspoon baking powder
- teaspoon soda 1
- ½ teaspoon salt
- ½ teaspoon cinnamon
- 2 cups grated zucchini
- 1/4 cup chocolate chips

Cream together oleo, oil and sugar. Add in eggs, vanilla and sour milk; beat well. Stir in flour, cocoa, baking powder, soda, salt and cinnamon. Beat well. Stir in zucchini. Pour into a 9x13-inch greased and floured pan. Sprinkle chocolate chips on top. Bake at 325 degrees F for 40-45 minutes.

> **Annalee Buffington • Marshalltown Consumers Energy**

End of Garden Refrigerator Pickles

- 2 quarts green tomatoes
- quart onions
- quart celery
- quart cabbage
- quart cauliflower
- quart cucumbers
- quart green beans
- 1 pint green or red peppers (or a combination of both)
- 9 teaspoons salt
- 2 quarts vinegar
- 8 cups sugar
- 9 teaspoons mixed spices
- 2 teaspoons turmeric powder canning supplies

Chop vegetables into chunks and place in a large pan. Add salt and let stand for 2 hours, then drain. Add vinegar, sugar, spices and turmeric powder and bring to a boil. Put in hot sterilized jars, add canning flats. These will seal and can be stored in the refrigerator up to 3 months.

Barb Walter • Alton • North West REC

Summer Squash, Carrot and Stuffing Bake

- 2 cups water
- 7 cups zucchini and/or yellow squash, sliced
- 1 medium onion, chopped
- ⅓ teaspoon salt
- 10.75 ounces cream of chicken soup
 - 8 ounces sour cream
 - 1 cup shredded carrots
 - 6 ounces stuffing mix
 - 1/4 cup butter, melted

Bring water to boil in a large pan. Add sliced, unpeeled zucchini and/or squash, onion and salt. Cook 5 minutes, stirring twice; drain well. In a large bowl, combine soup, sour cream and shredded carrots; gently fold in zucchini mix. Combine stuffing mix with melted butter. Sprinkle half the stuffing mix into a 12x8x2-inch baking dish. Spoon vegetable mixture on top; sprinkle with remaining stuffing mixture. Bake uncovered at 350 degrees F oven for 30-35 minutes or until heated through. Optional ingredients can be added, layered in the casserole: 8 ounces shredded cheese, 1 diced green pepper and/or cooked and diced chicken.

> Tonva Poe • Albia **Chariton Valley Electric Cooperative, Inc.**

CLEAN IT FIRST

Clean produce

before peeling

to prevent dirt

and bacteria

from passing

from the knife

onto the fruit

or vegetable.

produce while

holding under

plain running

is needed.

Scrub firm

water; no soap

produce, such

as melons or

cucumbers.

with a clean

produce brush.

Gently rub

Green Tomato Relish

- 12 medium onions
- 12 large green peppers
- 12 large green tomatoes
- 2 quarts water, divided
- 1 quart white vinegar
- 1½ cups sugar
 - 1 teaspoon celery seed
 - 2 teaspoons salt
 - 4 sterilized pint-sized canning jars and lids

Grind together onions, peppers and tomatoes. Put in a colander and pour 1 quart boiling water over, then drain 5 minutes. Pour another quart of boiling water over and let stand 10 minutes. Combine the vinegar, sugar, celery seed and salt in a pan and boil 15 minutes. Pour the ground mixture into pint jars. Pour the boiling mixture over, and then quickly put on lids and rings to seal. Very good on hamburgers, hot dogs or brats. Gives a little zip to potato or tuna salad.

Bonita Miller • Eldon • Access Energy Cooperative

Zucchini Pancakes

- 3 cups grated zucchini
- 1/2 cup flour
- 1/2 cup mayonnaise
- 1/2 cup finely chopped onion
- 4 eaas
- 1/2 cup parmesan cheese
- 1 tablespoon lemon juice salt

oil

sour cream

Zucchini should be salted and drained, but not peeled. Mix flour, mayonnaise, onion, eggs, cheese and lemon juice together; then add zucchini. Fry in a little hot oil until light brown. Serve with sour cream.

Nina Clausen • Exira • Guthrie County REC

Butternut Squash Soup

- 2½ pounds butternut squash
 - 1 red bell pepper, chopped
 - 1 yellow onion, chopped
 - cloves garlic, chopped
 - 7 cups water
 - 1 teaspoon salt
- 2 tablespoon sugar
- ⅓ cup heavy cream

Combine the first seven ingredients in a large pot. Bring to boil, then cover and simmer 35 minutes. Let soup cool, then puree in blender. Stir in heavy cream and bring to simmer. Season as desired. Serves 6-8.

Loretta Janssen • Swaledale • Franklin REC

Veggie Salad

- 1/2 cup sour cream
- 1/2 cup mayonnaise
- 2 tablespoons white wine vinegar
- 1 teaspoon celery seed
- 1/4 teaspoon salt
- 1/4 teaspoon pepper
- 2 cups cooked sweet corn
- 1/2 cup tomatoes, diced
- 6 celery stalks, diced
- 2 cucumbers, diced (remove seeds)
- ½ red onion, diced

In one bowl, mix the first six ingredients into a dressing. In a large bowl, mix all vegetables and then toss with dressing. Can be served immediately or kept in a refrigerator. Best if served within 3 hours of mixing. Any veggies can be used, whatever you have in the garden.

Cassie Glade • Panora • Guthrie County REC

Wanted: Christmas cookie and candy recipes The Reward: \$25 for every one we publish!

Soon the lights will twinkle, the stockings will be hung and ornaments will be placed on the tree. Share your delicious cookie and candy recipes for the holidays. If we run your recipe in the magazine, we'll send a \$25 credit for your electric co-op to apply to your power bill. Recipes submitted also may be archived on our website at www.livingwithenergyiniowa.com.

The deadline is August 31, 2019. Please include your name, address, telephone number, co-op name and the recipe category on all submissions.

EMAIL:

recipes@livingwithenergyiniowa.com (Attach your recipe as a Word document or PDF to your e-mail message.)

MAIL:

Recipes

Living with Energy in Iowa 8525 Douglas Ave., Suite 48 Des Moines, IA 50322-2992

DON'T LET IT

WASH AND USE Except for

leafy salad

should be

washed just

before you're

ready to use

them (i.e. not

days in advance).

greens, fruits

and vegetables

Keep meat away from produce. Meat can drip, so it's best to keep at the bottom of your fridge, so if it does drip, it won't contaminate your fruits and veggies.

KEEP IT GREEN

Avocados last longer in a plastic baggie in the fridge. However, if you have only half of an avocado, Ziploc suggests wrapping it in a paper towel, sprinkling some lemon over it, and putting it in a plastic baggie.

IT'S A GAS!

Certain vegetables (and fruits) contain a gas called ethylene. Ethylene triggers the ripening process and will deteriorate some veggies faster. Ethyleneproducing produce: apricots, avocados, bananas, cantaloupe, melons, mango, peaches, pears,

tomatoes.

Power up! Steps for charging your electric vehicle at home

BY PAT KEEGAN AND BRAD THIESSEN

Electric vehicles (EVs) are getting more attention these days. Electricity as a vehicle fuel is typically one-half to one-third the cost of gas or diesel, and EV batteries now enable longer ranges. The upfront price of an EV is still higher than its gas-powered cousin, but the cost is coming down.

The Chevy Bolt, for example, has a range of up to 238 miles on a full charge and costs about \$36,000 before incentives. The number of models is also increasing, and there could even be an electric pickup truck option in the near future.

It's important to note you may have to pay upfront costs to charge your EV at home, but it depends on which charging option you select. Take a look at the important steps for choosing an EV and effectively charging it at home.

Choose your EV Step

There are two basic types of EVs: the all-electric vehicle, which is commonly referred to as an AEV or EV and the plug-in hybrid electric vehicle, also known as the PHEV, which can run using an electric motor *or* a gas engine. Unlike the gas/electric hybrid that started with the Toyota Prius in 2000, where the battery assists the gasoline engine, yet the car is fueled solely by gasoline, the PHEV features a larger battery that fuels an electric motor, which can power the car independently. A PHEV can run solely on electricity for about 15 to 50 miles depending on the model. This electric-only range may be sufficient for running errands or for those with a shorter daily commute.

Step 2 Select your charging level

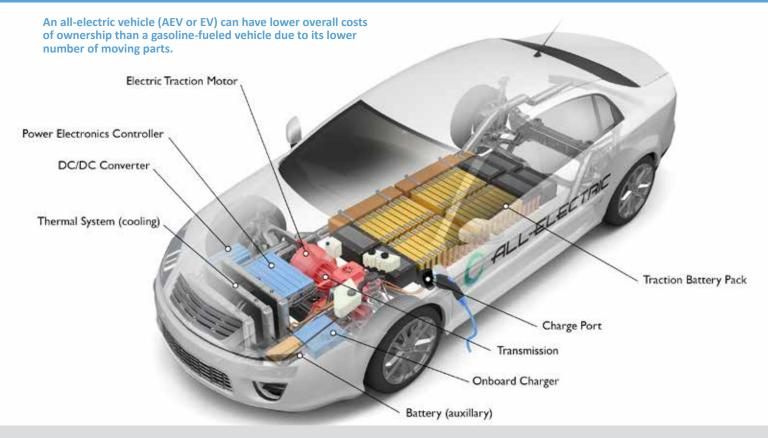
There are two levels of charging to consider for your home. A Level 1 charging unit is the most basic. It's usually included with the vehicle and plugs into a typical 120-volt outlet, so it is the easiest and cheapest charging solution.

A Level 2 charging unit is more powerful and needs to be purchased separately. It plugs into a 240-volt outlet, the type used for larger appliances (like a clothes dryer),



which most of us don't have in our garages or outside our homes, so there's an additional cost to have the outlet installed.

All-electric vehicle





Know your needs

Most EVs travel 3 to 4 miles per kilowatt-hour (kWh). Level 1 charging units distribute charge to the battery at 1 to 2 kWh, giving the battery roughly 3 to 8 miles range per hour of charging. So, if you drive your car 40 miles or less during the day and can charge it for 10 hours a night, this will probably be adequate. Level 1 charging makes the most sense for PHEVs and early EVs with smaller batteries and shorter ranges.

Level 2 units typically supply power levels from 6 to 12 kWh, depending on the amperage of the circuit and the power level the EV can accept. This means the Level 2 chargers will provide between 18 and 48 miles of range per hour of charging.

Count the costs Step

A Level 1 charging unit comes with the car and will meet the needs of most PHEVs and earlymodel, short-range EVs. A Level 2 charging unit can cost \$500 to \$700, with installation between \$500 and \$2,700 depending on how far your electrical panel is from where you will be charging the EV.

With information about the basic options now in hand, talk to your electric co-op before making an EV charging decision. Some electric co-ops offer special incentives for members installing Level 2 chargers or members willing to schedule EV charging during nonpeak energy hours. 🗲

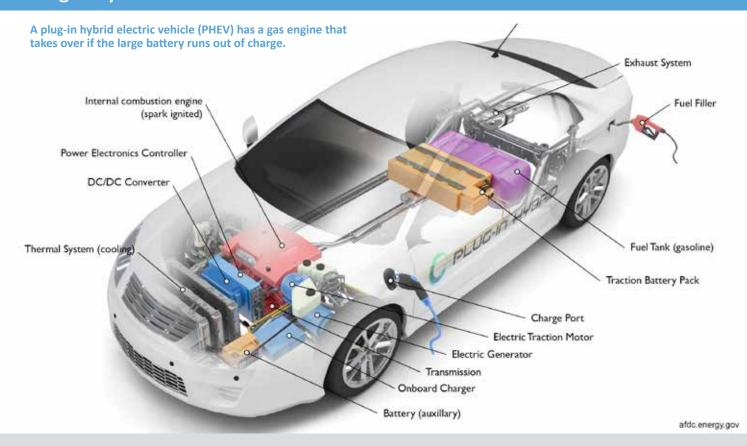
Opportunity for electric cooperative members!

Touchstone Energy® has been working behind the scenes to provide a unique incentive for electric cooperative members and employees to take advantage of a fleet or individual purchase of the All-New NISSAN LEAF®, the World's Best-Selling 100% Electric Car.

A \$3,500 special rebate is available on the 40-kWh model NISSAN LEAF and a \$2,500 rebate is available on the 226-mile range, 62 kWh, ePlus model. This offer can be combined with the \$7,500 Federal EV Tax Credit to provide buyers with savings up to \$11,000 on the purchase of a new NISSAN Leaf®.

Simply download the flyer at https://bit.ly/2XRGbwQ and bring your electric bill and/or proof of cooperative employment, to your local NISSAN Dealer and you can become eligible to use the special Fleet Certification Code to obtain your special rebate. Please see eligibility requirements for more details.

Plug-in hybrid electric vehicle



Practice safety with gasoline dispensing facilities near electrical equipment

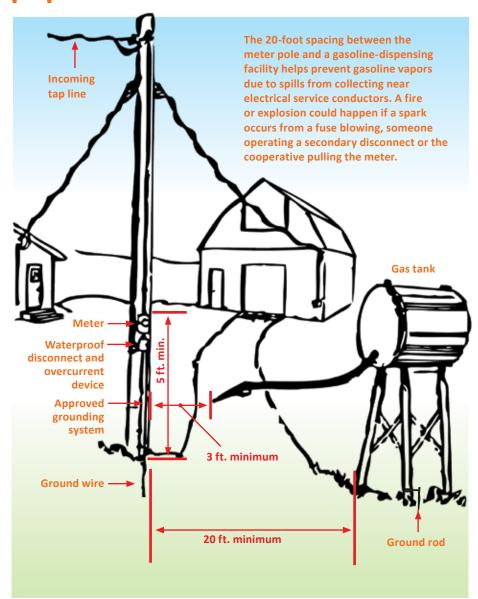
One of the most common safety violations found near electricity lines is the location of the gasoline dispensing facilities on the farmstead in relation to the meter pole or farm buildings. The National Electrical Code (NEC) shows the requirements your farm wiring system should follow. One section of the wiring code covers the requirements for electrical equipment and wiring for all voltages in locations where fire or explosion hazards may exist due to flammable gases or vapors, flammable liquids, etc.

The National Electric Safety Code (NESC) outlines the standards that the utility follows. Because of the hazard that exists in the vicinity of gasoline dispensing facilities, and especially the hazard to Access Energy Cooperative personnel wherever there is a possibility of electric sparks or arcing igniting flammable vapors, the NESC suggests that electric utilities not permit the installation of meter poles or service entrances within 20 feet of a gasoline dispensing barrel or tank, or within three feet of any point that could be reached by a gasoline dispensing nozzle. In addition, it is recommended that existing installations with less than the required clearances be modified to provide the required clearances.

For Access Energy Cooperative to change the location of existing meter poles would be quite costly. Therefore, we ask every member to check to make sure their gasoline dispensing facilities are located 20 feet from the meter pole. The end of the dispensing nozzle should not be within 3 feet of the meter pole.

If Access Energy Cooperative discovers that there is a violation of this requirement near our equipment, we have no choice but to disconnect the electric service at the site until the hazard is corrected.

In addition to these location requirements, please make sure your gasoline dispensing facilities are electrically bonded to the electrical ground of the farm wiring system. Install a ground rod at your gasoline tank and connect the tank to the ground rod and to the farm wiring ground. 🗲



HOW YOUR CO-OP WORKS

Meet Kim Davis

Kim Davis has worked at Access Energy Cooperative for 33 years and currently serves as the Director of Member Services and Public Relations. She is responsible for overseeing communications, public relations and member services activities for the cooperative. Thank you, Kim, for all you do for members of Access Energy Cooperative! 🗲



Meter upgrade – answering the most common questions

July - Access

routers and

repeaters at

substations

August 15 -

Deadline to

September -

December -

for meters to

operational

Expected

Access Energy

meter upgrades

completion date

be installed and

Cooperative begins

program

apply for opt-out

Energy Cooperative

started installing

BY TYLER THEIN, P.E.

In early September, we will begin installing upgraded digital meters throughout Access Energy Cooperative's service territory. Since we first announced

the details of this exciting program earlier this year, we have been compiling a list of member questions. As always, we appreciate it when our members ask us questions about this topic or

others involving the cooperative you ultimately own. The following are the most common questions we've received.

Q: Who is installing the upgraded meters, and is there a cost to me? No, there is not a cost to our members to

transition to an upgraded meter that will safely and remotely

communicate with Access Energy Cooperative. We are working with Allegiant Utility Services (Allegiant), a Midwestbased company who has been working with electric cooperatives for nearly two decades to install updated meters. Each year, the company installs nearly 250,000 meters in electric cooperative service territories across six states. Allegiant is highly respected in the industry and known for its honesty, integrity and quality work.

Q: Is Access Energy Cooperative merging with Alliant Energy?

No! Because of the similarity of our meter contractor's name – Allegiant – there has been some confusion. Alliant Energy is an investor-owned utility, and as such, the company has shareholders who control its business. We are a 100%

member-owned electric cooperative, which means our members have a say in how we do business. We are not

> merging with Alliant Energy – that is not how the cooperative business model works.

Q: Can I opt out of having the upgraded meter communicate with Access **Energy Cooperative?** Yes. We believe nearly all

our members will appreciate the exceptional benefits of the updated metering system. However, we have developed a fee-based, optout program should a member prefer not to have their new meter communicate directly with us. If the meter does not communicate remotely, we will have to read it

> manually. It will cost the co-op extra staff time to do so. Paperwork for opt-out decisions is available at the cooperative office and must be completed and received at our office by August 15. The quarterly opt-out fee is \$70.

Q: Is it true that Access **Energy Cooperative has** been using digital meters for decades and hasn't employed meter readers since 2002? Yes! Meters throughout our service territory have been digitally communicating with the cooperative since 2002, and we have not employed meter readers during that time.

Therefore, we must have a fee for members to opt-out of having their meter remotely communicate with Access Energy Cooperative. There is some public confusion about this topic since Alliant Energy employed



meter readers up until its transition to digital meters this year. Having employees manually read meters is included in Alliant Energy's base electric rates. We don't have a cost allocation included in our base rates for employees to read meters manually and haven't for nearly two decades.

If you still have questions, I welcome the opportunity to visit with you. I can be reached by phone at 319-385-1577, email tthein@ accessenergycoop.com or in person at our office.

Tyler Thein, P.E. is the director of engineering for Access Energy Cooperative.

PHOTO CONTEST

Win \$50 in the photo contest!

Access Energy Cooperative is holding its annual photo contest,



and winning entries will be shown in the 2021 Access Energy Cooperative calendar. We're looking for original photos of rural settings in southeastern Iowa including landscapes, animals, buildings or people – during any season of the year.

Every photographer with an entry selected as one of the 13 photos to be featured in the calendar will win \$50. Submit all entries by March 31, 2020, to:

PHOTO CONTEST, C/O

ACCESS ENERGY COOPERATIVE PO BOX 440, MT. PLEASANT IA

Visit www.accessenergycoop. com for complete rules. 🗲

Engage with Iowa's federal lawmakers during the August recess

Congress typically recesses for the month of August and doesn't conduct any legislative business in Washington, D.C. This allows senators and representatives to return to their home districts and spend the month meeting with constituents. Often, the August recess is accompanied by local town hall meetings or public forums, which are shared through local media outlets and via the lawmakers' websites.

Members of Iowa's electric cooperatives are encouraged to meet your U.S. senator or representative during these meetings. Two key topics of interest for cooperative members include reiterating our support for the RURAL Act and the SECURE Act.

The SECURE Act is a bill backed by Republicans and Democrats that aims to improve the nation's retirement system, including the benefits received




by your hometown co-op employees. The SECURE Act includes provisions that keep more funds in Iowa coop employees' retirement accounts and help save members like you

approximately \$30 million nationwide. To date, based in part on electric cooperatives' advocacy in D.C., the bill (HR 1994) passed the House 417-3, with Iowa's representatives voting for it. The bill now moves to the Senate where a companion bill called the RESA Act is being championed by Iowa Sen. Chuck Grassley.

The RURAL Act, co-sponsored by Iowa's U.S. Reps. Cindy Axne and Abby Finkenauer as well as Sen. Joni Ernst, strives to retain the tax-exempt status of nearly 900 rural electric co-ops across the country, including Iowa's electric cooperatives. This will allow the full use of critical federal, state or local grants to benefit electric cooperative members.

For more information on these issues, please contact your local electric cooperative. 🗲







Find us at the Iowa State Fair!

Visit our booth in the Rastetter 4-H building on the south side of the fairgrounds to learn more about programs and scholarships for students. We'll also tell you why cooperative careers provide great opportunities for rural lowa living.





The world belongs to righties

BY VALERIE VAN KOOTEN

If you're a left-handed person, you've already figured out that the world is a lot easier for righties. Being right-handed is the default position for most products, and if you're a southpaw, well, you're going to have to do a lot of adjusting.

I'm not left-handed, but my dad, my son and my grandson are. And so I've witnessed the problems they've had in life: no one wants to sit next to them at the restaurant. Typical college classroom desks with a flat surface on one side always cater to the right-handed. The number pad on a computer keyboard is on the


Some people are solely lefthanded. Others, like my father, are ambidextrous ... while my dad writes with his left hand, he plays baseball as a right-hander, something he credits to having broken his left arm in grade school.

When our oldest son was in kindergarten, his first report card was a momentous event. We waited with bated breath to find out how our pride and joy had done. His marks were great – well, as great as they get in kindergarten, like "Learning not to talk without raising his hand"but one comment stopped us cold. The teacher had written, "Colin has problems using scissors."

We were cut to the quick: Did our son have some sort of scissor impairment that wasn't covered in the parenting manuals? Was he physically unable to cut things? We approached the parent-teacher conferences with trepidation.

The teacher said nothing about the scissors malady. We waited until the end of the conference and tentatively brought it up. "Uh, your comment ... about the scissors? Is there a problem?"

The teacher looked a little blank and then smiled. "Oh, yes ... he has



problems with the scissors, but it's probably because he's left-handed. You should look into purchasing him some scissors for left-handed kids."

Was there such a thing? Turns out there was! The internet revealed a world of products for those who do not share Right Hand Privilege, including can openers and corkscrews, notebooks with the wire ring on the left, and computer accessories, like a mouse that's meant to be operated on the other side. We purchased the scissors, the cutting went much better, and our parental guilt was assuaged.

Over the years, we amassed a houseful of left-handed items: a guitar, golf clubs and baseball gloves - lots of baseball gloves.

There's a special market for these things out there, mostly desperate parents looking for a specialty item for their child. We've sold off most of them, but I decided to hang onto the baseball gloves in case we had a grandchild who was a leftie.

Good thing I did. From the time our oldest grandson was a year old and began hurling footballs around, it was evident that the trait had been handed down to him. My son will save a lot of money on left-handed baseball gloves. He can come shop in our closet. 🗲

Valerie Van Kooten is a writer from Pella who loves living in the country and telling its stories. She and her husband Kent have three married sons and two incredibly adorable grandsons.

